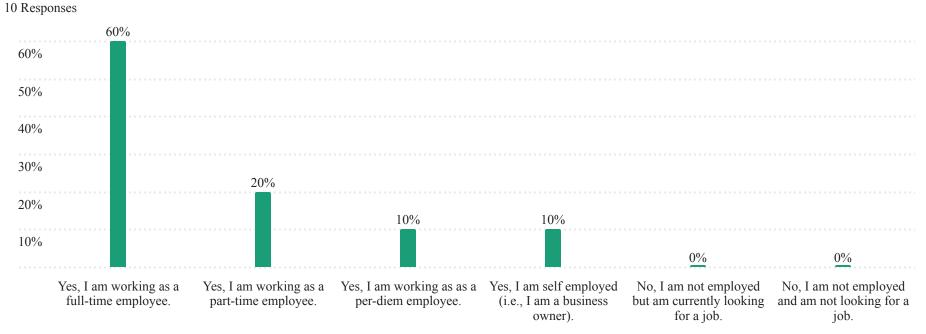
The Essex County College (ECC) Alumni Survey is administered by the Office of Institutional Effectiveness, Planning and Assessment (IEPA) three times a year to the graduates of the year prior. This survey aims to understand the employment status of ECC's alumni. This year, the Office of IEPA has modified the instrument to include questions on demographics, their perceived understanding of ECC's General Education Goals and Competencies, and their use of the career center. There is three versions combined in this report. The first version of this survey was sent to 352 Summer 2022 Graduates and we received 10 responses. The second version was sent to 247 Fall 2022 Graduates and we received 20 responses. The third version of this survey was sent out to 428 Spring 2023 Graduates and we received 31 responses. That yields a 5.9% response rate across all three versions.

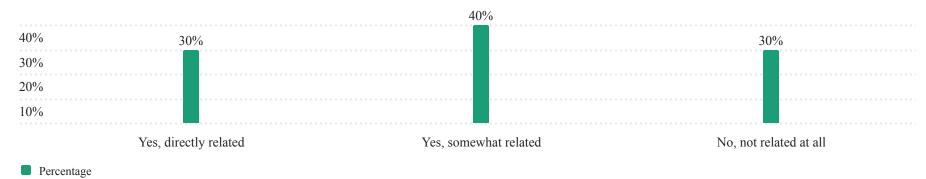
Summer 2022 Graduates

Are you employed as of now? (Choose only one that best describes you)



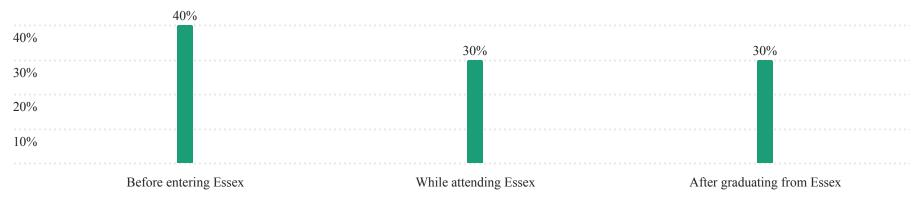
Is your current job related to the program of study you completed at Essex?

10 Responses



When did you get your current job?

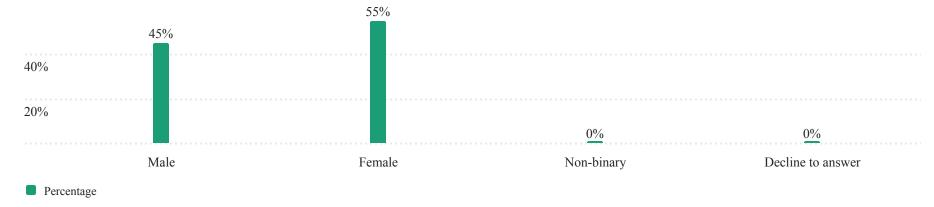
10 Responses



Fall 2022 Graduates

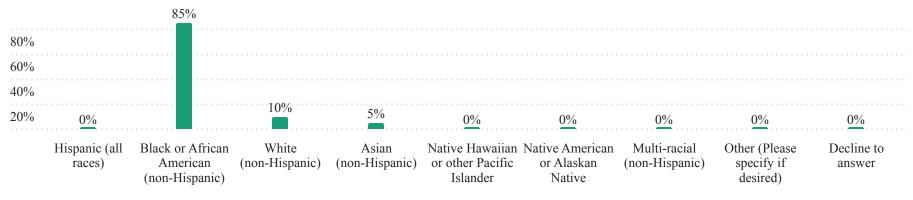
Please select the item that most closely captures your gender identity.





Please select the race/ethnic category that best describes you.

20 Responses



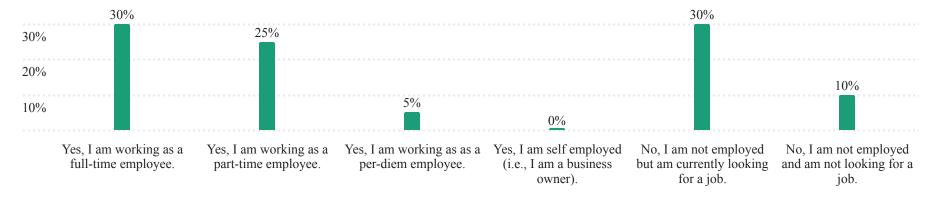
How well did the education you received at Essex County College prepare you for ^{20 Responses}

Field	Very poor	Somewhat poor	Somewhat well	Very well
Communicating with diverse audiences via oral and written forms.	0.0%	0.0%	30.0%	70.0%
Engaging with various forms of media to recognize the theme, history, and context.	5.3%	0.0%	42.1%	52.6%
Understanding major historical events and their impact on our modern world and varying cultures.	5.3%	0.0%	31.6%	63.2%
Differentiating between opinions, facts, and assumptions.	5.3%	0.0%	42.1%	52.6%
Making informed and ethical decisions to solve problems.	5.3%	0.0%	26.3%	68.4%
Using mathematical models and language to analyze quantitative information.	0.0%	5.3%	36.8%	57.9%
Integrating scientific theories/knowledge to reason, observe and draw conclusions.	0.0%	0.0%	36.8%	63.2%
Employing effective resources for locating information to answer research project questions in your field.	0.0%	5.3%	31.6%	63.2%
Using electronic tools to communicate and solve problems in academic and professional settings.	0.0%	5.3%	42.1%	52.6%
Being able to analyze the social and ethical issues surrounding technology including privacy, security, access, and plagiarism.	5.3%	0.0%	31.6%	63.2%
Critically evaluating behavioral and societal issues using social science theories.	0.0%	0.0%	31.6%	68.4%
Understanding the ways social scientists gather, analyze data, integrate knowledge, and draw conclusions.	0.0%	0.0%	42.1%	57.9%
Working collaboratively to promote productive and supportive interpersonal interactions.	0.0%	5.6%	38.9%	55.6%
Respectfully interacting with various cultures with a critical understanding of prejudice and its effects.	0.0%	0.0%	38.9%	61.1%
Comprehending globalization and its effects on economic/political structures.	0.0%	0.0%	44.4%	55.6%

Click to write Statement 20	0.0%	0.0%	20.0%	80.0%

Are you employed as of now? (Choose only one that best describes you)

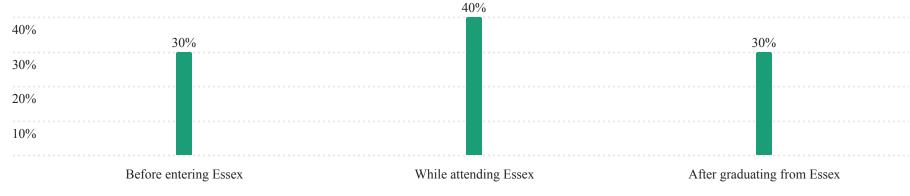
20 Responses



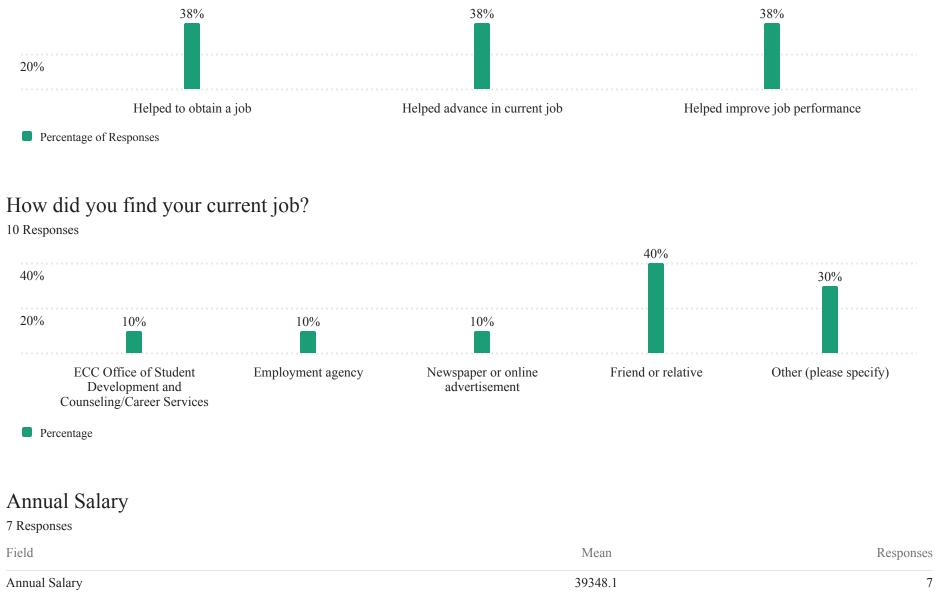
Percentage

When did you get your current job?

10 Responses

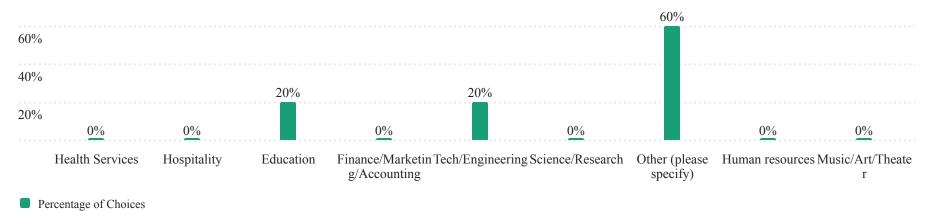


Did your program of study at Essex help you in any of the following ways? (Please select all that apply.) ⁸ Responses



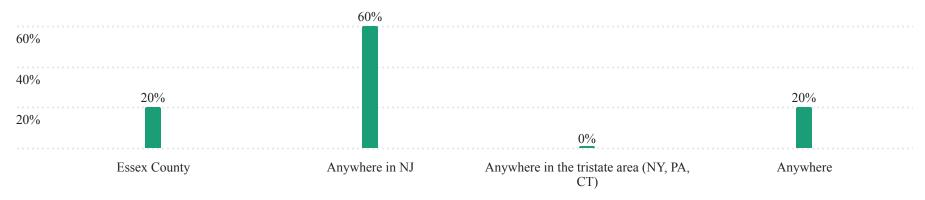
What type of jobs have you been applying to?

5 Responses



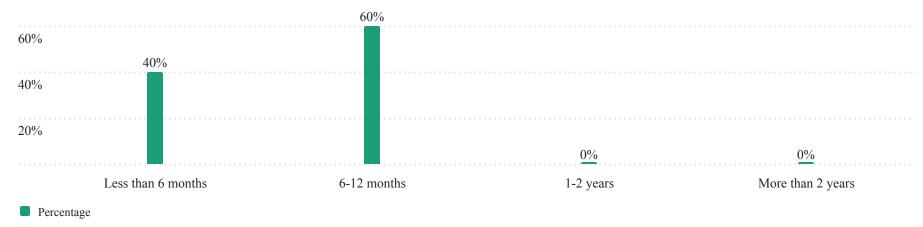
What is the location of the jobs you are applying to?

5 Responses



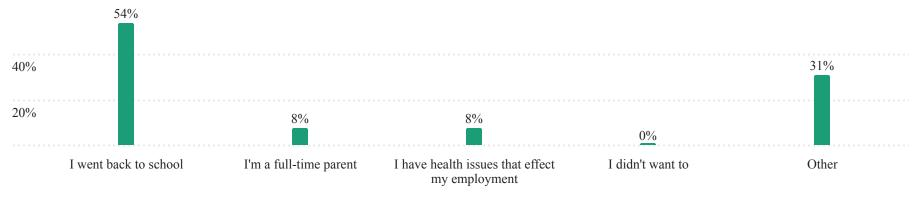
How long have you been looking for employment?





Why did you decide to not look for employment?

13 Responses



Have you used ECC's Career Resource Center?

17 Responses



Did you find the Career Resource Center helpful?

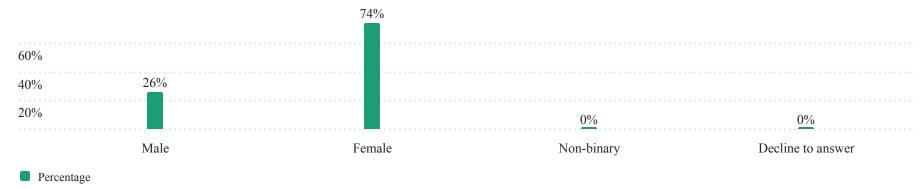
3 Responses



Spring 2023 Graduates

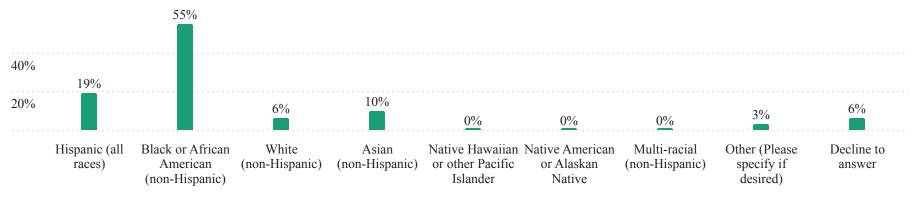
Please select the item that most closely captures your gender identity.






Please select the race/ethnic category that best describes you.

31 Responses



Are you employed as of now? (Choose only one that best describes you)

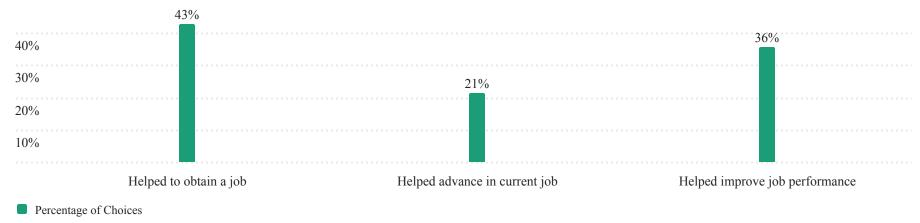


When did you get your current job?

17 Responses

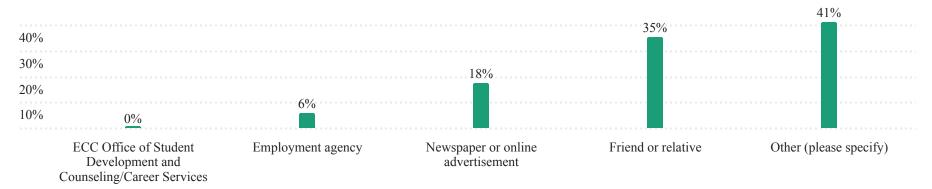
			47%		
40%	29%				
30%		24%			
20%					
10%					
	Before entering Essex	While attending Essex	After graduating from Essex		

Did your program of study at Essex help you in any of the following ways? (Please select all that apply.) 12 Responses

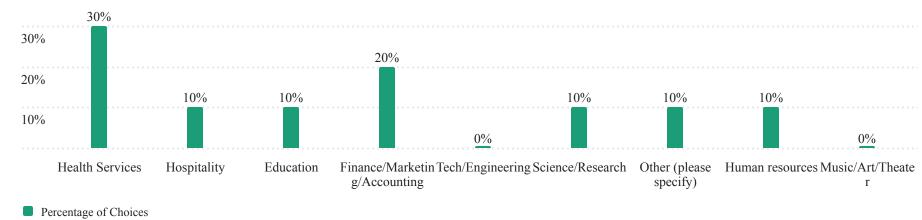


How did you find your current job?

17 Responses





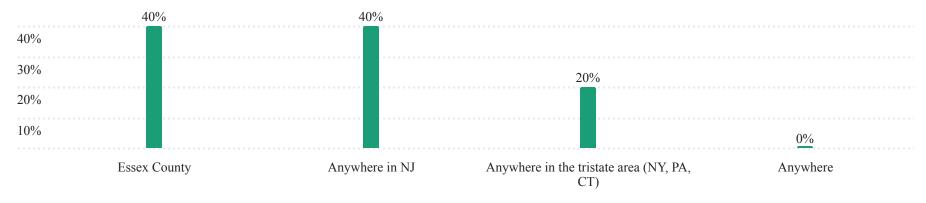


What type of jobs have you been applying to?

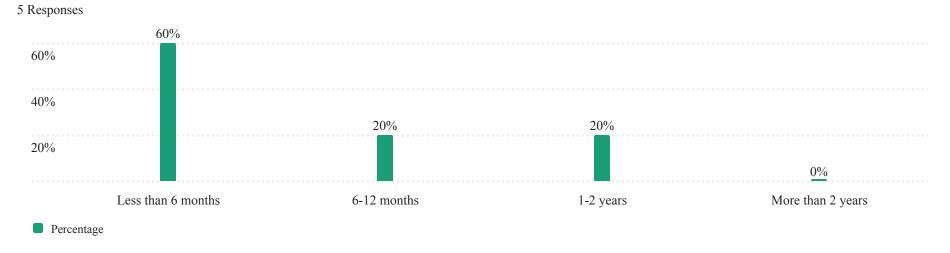
5 Responses

What is the location of the jobs you are applying to?

5 Responses

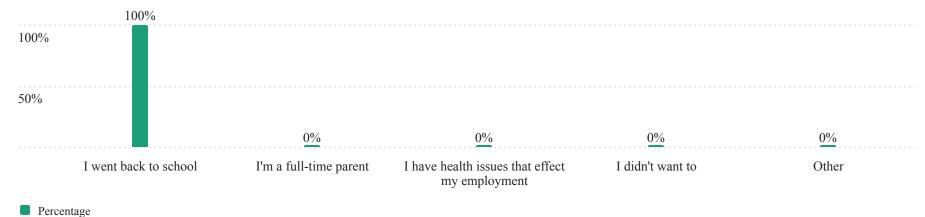


How long have you been looking for employment?



Why did you decide to not look for employment?

2 Responses



Have you used ECC's Career Resource Center?

24 Responses

